Controlling Harding Grass in a Grassland Setting

Stassia Samuels and Laura Julian Redwood National and State Parks

Or, -this is our problem and how we are dealing with it - we hope this information will be useful to you

Thanks and Acknowledgements

Staff, partners, volunteers and interns who have supported this project:

- Dave Allen
- Leonel Arguello
- Jared Barr
- Devin Bily
- Chase Bodkin
- Dan Boughter & EPMT crew
- Charles Brown
- Denny Edmondson
- Adam Erickson
- Chad Greer

- Jennifer Hidalgo
- Gary Hillier
- Eric Hoff
 - **Bradley Huffstedtler**
- Aidan Hutchens
- Michael Insalaco
- Laura Julian
- Meagan Kavanaugh
- Steven Krause
- Amy Livingston
- Amanda Mahaney

- Patrick Mulligan
- Lizo Meyer
- Josh Nauman
- Scott Powell
- Jean-Paul Ponte
- Starr Ramos
- Lindsay Scholl
- Michael Shelley
- Angela Swigart
- Jenn Tiehm
 - Ryan Tietjen
 - Andrea Williams

Thanks and Acknowledgements Funding for this project has been provided from the following sources:

- The CA Exotic Plant Management Team Bobbi Simpson
- NPS Pacific West Region natural resources program
- The California Department of Food and Agriculture (CDFA)/Humboldt Co. Weed Mgmt. Area
- Redwood National and State Parks

Staffing partners have included:

- Student Conservation Association (SCA)
- Humboldt State University (HSU)

9

Redwood National and State Parks

County

-Highways



Redwood National and State Parks Park Overview



Redwood National and State Parks California

National Park Service U.S. Department of the Interior

0.5 Millos

0.5 Kilometian

0.25

Bald Hills Prairies

Redwood National and State Parks Bald Hills Overview



Rare Plants

- Howell's montia CNPS 2
- Tracy's tarplant CNPS 4
- California globe mallow
 CNPS 1B
- Coast checkerbloom
 CNPS 1B

Notable Wildlife

- Roosevelt elk
- Black bears
- Mountain lions
- Fishers
- Threatened Coho in Redwood Creek



Harding grass, Phalaris aquatica



Project background

Problem definition

- Lands including the original Harding grass infestation acquired in 1992
- Harding grass monoculture centered on stock pond outflow
- Noticed spread in that and adjacent drainages in early 2000's
- Concerned about spread throughout BH if left untreated

Project background

Challenges to treatment planning

- Didn't know how much was out there, but knew it was scattered throughout approximately 2000 acres of prairie
- No experience with large scale herbicide project
- Difficult to detect a single grass species in a grassland setting (mapping and treatment)
- Short treatment window
- Funding limitations





Treatment Strategy

Acreage by Year

2008

2009

2010

2011

2012

2007

2006

Gross Mapped and Treated

- Pilot (2005-6): mapping, testing feasibility of control
- Phase I (2007-9): extensive mapping, treatment of outliers and edges

2005

- Phase II (2010-11): treatment of all known polys, excluding the heart of darkness
- Phase III (2012-14): treatment of 90+% known polys treated, incl. heart of darkness
- Phase IV (2015+): periodic maintenance

Treatment *Methods*

Considered:

- Manual
- Mechanical
- Mechanical / chemical
- Chemical only

Chosen:

 Foliar spray of glyphosate formulation, 1.5%
 herbicide (Aquamaster/ Aquaneat), .78% adjuvant (Target Pro Spreader/Inlet)



Treatment – Labor

- Labor sources have included:
 - Paid seasonal biological technicians
 - Student Conservation Association (SCA) interns
 - University students (wildlife, forestry, NR, range and ecological restoration majors mostly, not so much botany or biology)
 - Volunteers
 - Contractors
- Labor challenges have included
 - Recruitment for short-term project
 - Training grass ID and herbicide application
 - Morale and motivation
 - Contractors



Mapping/Monitoring

- Scale of project- large
- Frequency plots, photo points impractical
- Mapped every poly and assigned cover class using Trimbles and Garmins and our home-grown database, that crosswalks to WIMS etc
- Workers: given maps and GPS units to find polys and document new occurrences
- Significant effort but worthwhile
- Consistency of mapper important!

Intensive mapping allowed us to answer two questions:

Where is the Harding grass? Is our treatment working?

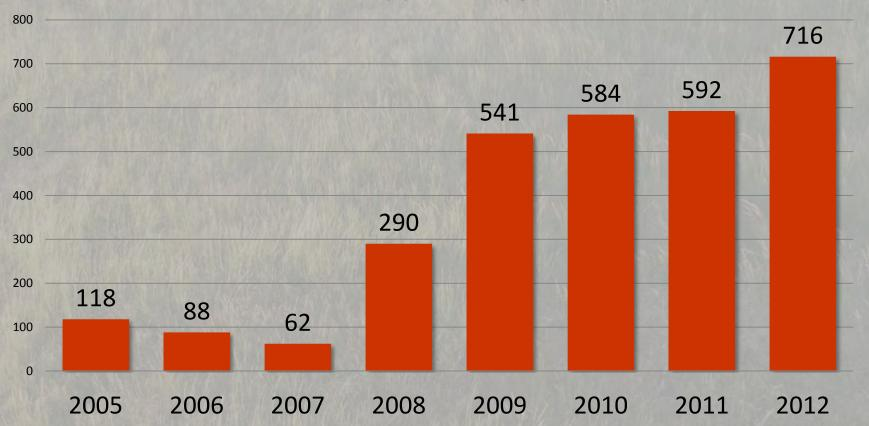


Harding Grass Total Acreage by Year 2005, 2009 and 2012

By 2012 we think we have most of it mapped, but undoubtedly have missed some

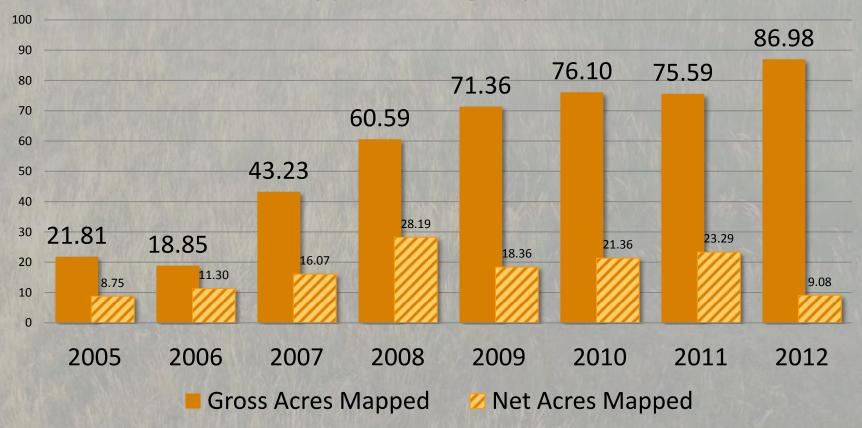
Results to date

Number of Mapped Polygons by Year



Results to date

Mapped Acreage by Year



Redwood National and State Parks California

National Park Service U.S. Department of the Interior

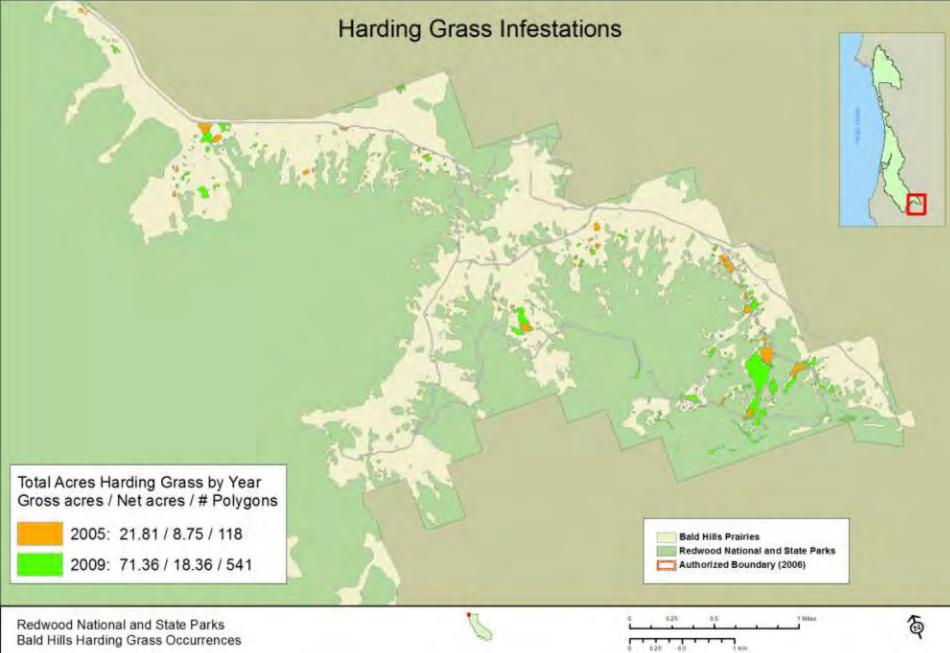




0. 0.26 0.6

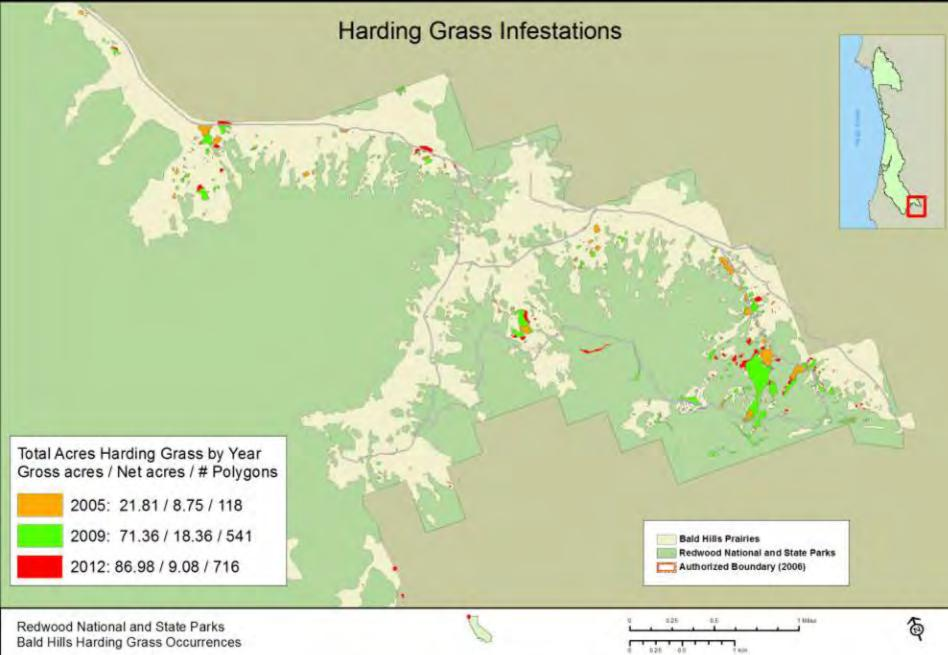
Redwood National and State Parks California National Park Service U.S. Department of the Interior





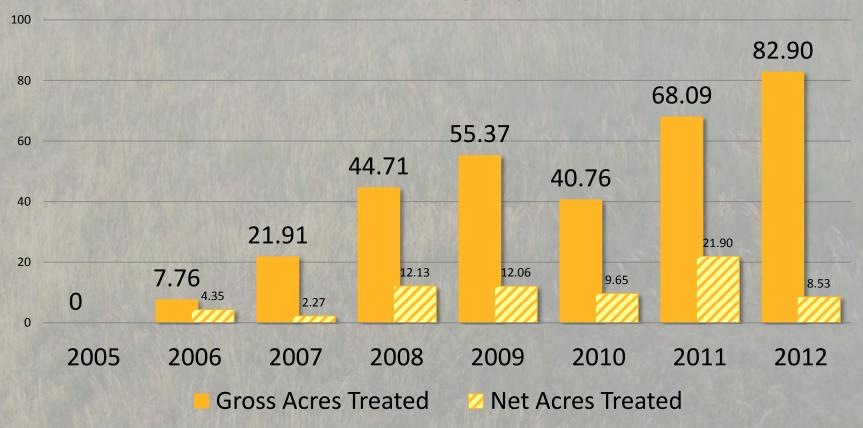
Redwood National and State Parks California National Park Service U.S. Department of the Interior





Results to date

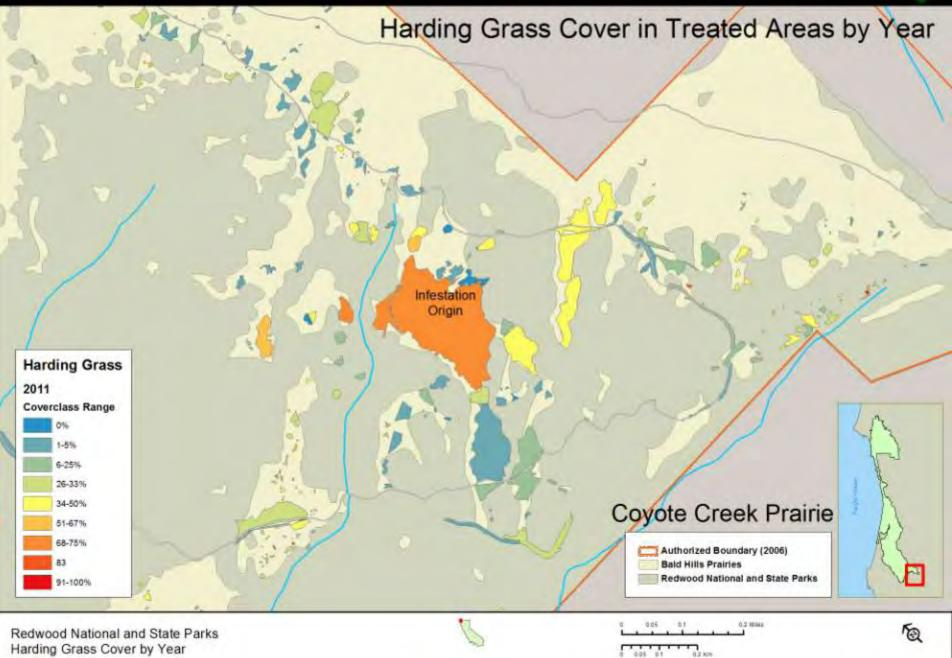
Treated Acreage by Year



So, are we reducing the cover of Harding grass in the Bald Hills?

National Park Service U.S. Department of the Interior





Harding Grass Cover by Year

National Park Service U.S. Department of the Interior



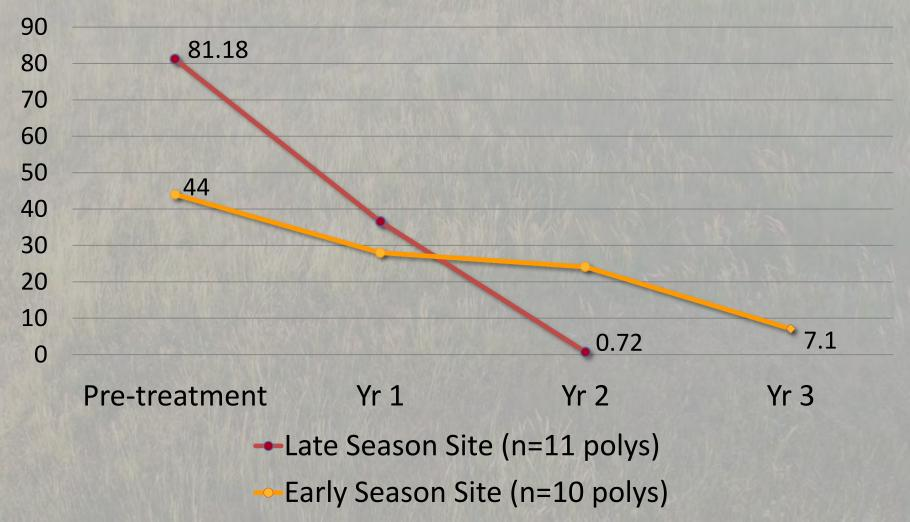


0 0.05 8.1

0.3 101

Results to date

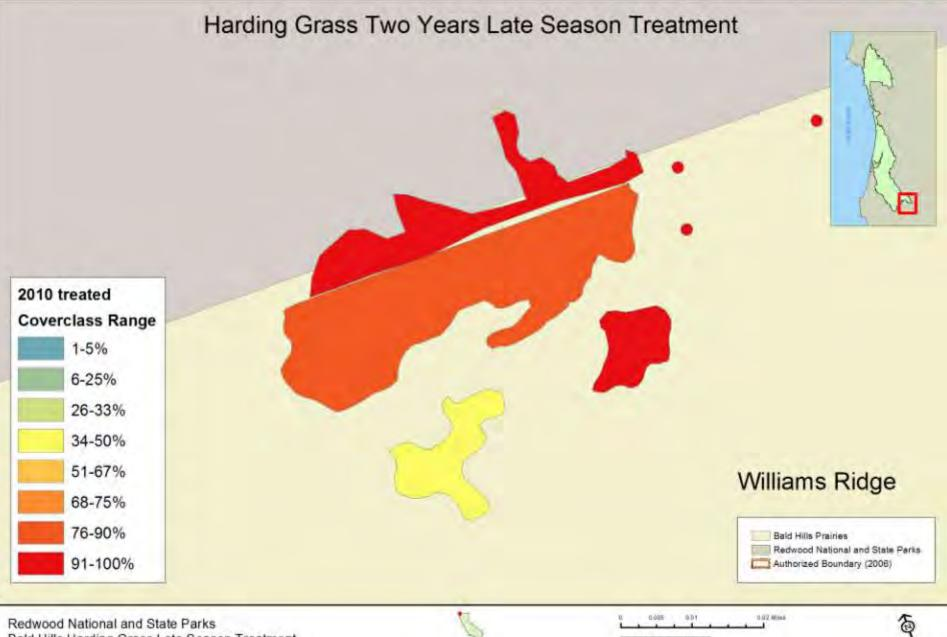
% Cover of Harding Grass Over Time Late Season Treatment vs. Early Season




Redwood National and State Parks California

National Park Service U.S. Department of the Interior





Redwood National and State Parks Bald Hills Harding Grass Late Season Treatment



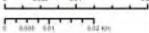
Redwood National and State Parks California

National Park Service U.S. Department of the Interior





Bald Hills Harding Grass Late Season Treatment

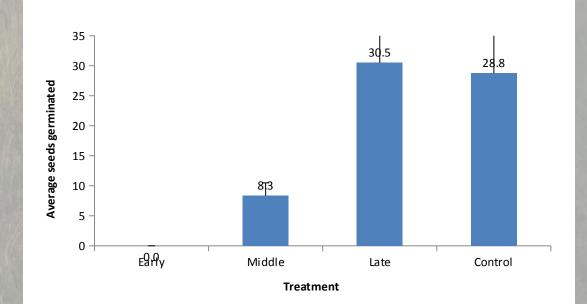


Seasonality of Treatment

- Late season treatments appear to be more effective in our ecosystem
- However, we were concerned that late season treatment hinders our ability to limit seed production

Lessons learned/bumps along the way Seasonality of Treatment

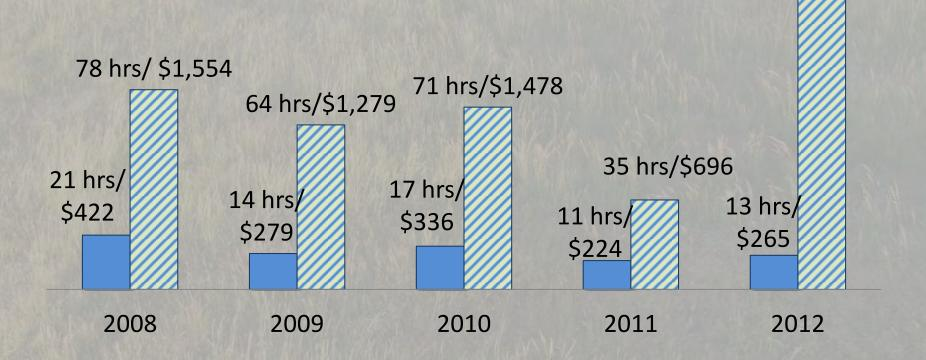
- M. Shelley senior thesis confirms this
- If most plants we treat continue to produce viable seed, how can we ever get ahead of it?
- Harding grass seedlings are poor competitors



Treatment Hours and Cost Per Gross and Net Acre

Treatment hours / cost per gross acre
 Treatment hours/cost per net acre

129 hrs/\$2,579



Moving Forward

- Post treatment vegetation succession
- Working with neighbors
- Maintenance mode by 2015?