
25th Cal-IPC Symposium Tenaya Lodge @ Yosemite November 2, 2016



Quick Survey of Mechanical Control & Chemical Application Techniques for Wildland Weed Control

Drew Kerr Treatment Program Manager for Invasive *Spartina* **Project** Pulling Tools
Digging Tools
Cutting Tools

Pulling Tools







ALC: N

www.weedwrench.com







Ivy Needle

RAN TACONA

Compact Loader

Bobcat



Modified Compact Loader for Ivy Pulling

BUCA

Digging Tools



Transplanting Shovel or "Sharpshooter"





Cutting Tools



Hand Pruners

Bypass style

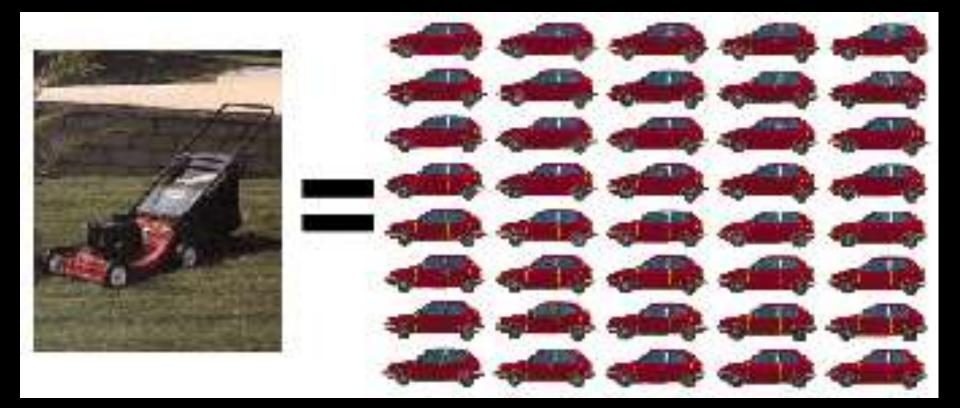
0

Anvil style

- U.

Weed Whacker

"Many two strokes emit up to 25% unburned gasoline in their exhaust. And the hydrocarbons emissions for two strokes is almost 25 times higher than four strokes." (California Air Resources Board)



One lawnmower = emissions of 40 newer cars

Weed Whacker Four Stroke Engine

10.

GX 25 HONDA

Kinda Motor Co. Ltd.

Chainsaw & Weed Whacker Safety Gear

Herbicide Application Techniques

- Directed Application
- Broadcast Application

Directed Application



Targets individual plants

Spot treatment

Foliar Spray – High Volume

- Spray to wet basis
- 0.25% 1.5% solutions for many herbicides
- Higher volumes of water or other diluents necessary than other methods
- Treat all leaf surfaces, stopping just before the point of runoff





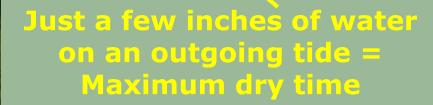
Hose from truck with extra long wand attached for greater reach

Backpack application



Argo amphibious tracked vehicle has very low ground pressure. It can go where you can't even walk ISP staff guiding the treatment crew on the Marsh Master to previously mapped clones at Calaveras Marsh in 2010

Airboats allow access to mudflat Spartina infestations during *low and/or receding tides*



Hauling up to 100m of hose from an airboat at optimal tide for treatment, replaces amphibious vehicles with less marsh disturbance

2

Foliar Spray - Low Volume

- Lower volumes of water or other diluent necessary than spray to wet
- Typically 1.5% 8% solutions for many herbicides
- Treat only top ½ or ¼ of plant

Directed Application



Dr. James Leary, demonstrating herbicide ballistic technology

Wick Application




- Uses a concentrated solution (10% - 100%)
- Wiped directly onto plant surfaces
- Treat weeds taller than non-target plants

Wick Application For working around listed species



- Gloves (cotton knit/ jersey)
- Vernacular:
 - Glove-of-Death
 - Healing-Hand
 - Bloody Glove application

Spartina patens Eradication from Southampton Marsh



Chloropyron molle molle (soft bird's beak)

> Original treatment plan designed around *Chloropyron* (CHMO),
> Hemiparasite that can form a haustorial connection to *S. patens* Treatment could only be conducted after CHMO had set seed (Oct/Nov) so as not to impact future populations
> But by autumn *S. patens* can be senescent, greatly reducing herbicide translocation

> > and efficacy

Seedling of *Chloropyron molle mollo* growing amongst a small patch of *Spartina patens*

Applying glyphosate from a backpack sprayer to a sponge for wicking onto *S. patens* in areas within one meter of *Chloropyron*




Broadcast Application



Apply spray solution uniformly over entire treated area Broadcast Application

- Large infestations
- Most effective on continuous infestations/monocultures (limit turning boom on/off to reduce drift)
- Highly calibrated equipment = consistency
- May add drift retardant





HELICOPTER BROADCAST APPLICATIONS

Essential part of IPM strategy for controlling vast monocultures during the initial years

By 2010, 89% reduction in the number of acres treated by helicopter as compared with 2006





HELICOPTER SPRAY BALL APPLICATIONS

Developed with PJ Helicopters for aerial spot treatment

Remnant patches within previously treated marshes



Spartina densiflora: Developing an IPM Strategy through Adaptation

Endangered Species Constraints on Spartina Treatment

Spartina inventory and treatment is carefully planned around the breeding season of the California Ridgway's rail

Photo courtesy of W. Kitundu

Manual Treatment of Spartina densiflora



Photos courtesy of Sandy Guldman, Friends of Corte Madera Creek Unlike hybrid *S. alterniflora,* individual *S. densiflora* can be dug without exacerbating the infestation.

But large scale removal is damaging to the marsh surface, so herbicide has less impact.



Photo courtesy of Sandy Guldman, Friends of Corte Madera Creek

In 2008 alone, the Conservation Corps dug and hauled <u>13 TONS</u> of Spartina densiflora from the Corte Madera Creek watershed


Photo courtesy of Sandy Guldman, Friends of Corte Madera Creek

MARSH OF THE LIVING DEAD




Some S. densiflora can display this yellow/green/grey, half-dead appearance one year post-treatment

Not healthy enough to translocate another herbicide application & this necromass is very persistent



THE LIVING DEAD – Up Close





And then there are... THE TRULY DEAD



Efficacy from imazapyr treatment on *S. densiflora* has been highly variable, with many instances of full mortality as well as cases of low efficacy

Mowing Pilot Project 2008 Under Ridgway's Rail Constraints



Mowing of previously-treated Spartina densiflora

- Removes dead (or **PARTIALLY-DEAD**) above-ground biomass allowing for best assessments of current plant status
- Weakens the plants' reserves by interrupting the transfer of nutrients back down to perennial roots

Accreted mounds formed by mature Spartina densiflora plants


> Photo courtesy of Sandy Guldman, Friends of Corte Madera Creek

Mowing and bagging 3 mo. post-treatment Spartina densiflora meadow at Creekside Park

Wrack was raked into piles near the truck path. At more remote locations the plants were bagged and heaved across channels

November 2008





June Imazapyr Application to S. densiflora

<u>Primary purpose</u>: Arrest development of plants and stop seed production/dispersal

Mowing reduced amount of herbicide needed due to big reduction in above-ground biomass

Preserves integrity of marsh plain: only a fraction of these plants will now need to be dug



Lush pickleweed and *S. foliosa* colonizing Creekside Park that was a *S. densiflora* meadow 18 months prior

Methods: Annual imazapyr treatment and mowing to ground, followed by spot digging over several years

2011年1月1日中的時代,1971年末,1971年1月1日日,1981年1月1日日,1981年1月1日日,1981年1月1日日,1981年1月1日日,1981年1月1日日,1981年1月1日日,1981年1月1日日,19

2009: Before initiation of mowing within this meadow



2014: Tall, dense pickleweed and *Distichlis spicata* covering mid-marsh (where *S. densiflora* was most dominant)

IL IL & Y AND W.I.

Methods: Annual imazapyr treatment and mowing to ground, followed by spot digging of outliers over several years

Endangered Ridgway's Rail at Hal Brown Park on July 21, 2016



Current S. densiflora eradication methodology ISP biologists survey all historical sites 2X annually; 1st in early June when flower stalks help detection 2nd in January when pickleweed has senesced All plants are **manually removed** and disposed offsite Herbicide is no longer needed to maintain the eradication trajectory



Task remaining: Exhaust the seed bank

 <u>Just 52m²</u> found throughout the Estuary in 2015 with 20m² of that in Creekside Park (introduction site)
 ISP data appears to indicate 3-5 year seed viability



THANK YOU